# Q-matic and Art & Stitch at a glance

BERNINA Q-matic and Art & Stitch feature list

DETITION Q Made and a restriction
Q-matic Design Customization Features
Create Safe Area
Connect/Unconnect
Copy/Delete
Customize Design Center
Design Library
Different View and Zoom Options
Mask
Mirror
More than 250 Designs included
Multiply
Open Project/New Project
Save/Delete Designs or Projects
Set Quilting Speed
Trim

Q-matic Design Placement Features		
Align		
Boundary		
EasyGlide		
Flip		
Grab & Drop		
More/Less Repeats		
Nudge		
Realign Safe Area		
Resize		
Reverse Sew		
Rotate		
Sewhead Interaction		
Sew Options		
Thread Break Recovery		
Virtual Markers		

Art & Stitch Features	
Create Appliqué Designs	
Create Cross Hatching, Wave Fill:	s and Autostipple
Create Vector Artwork	
Design Creative Fills	
Digitize from Clipart, Photos, Dra	awings
Dual Activations for two Devices	
Edit Existing Designs	
More than 350 Designs included	
Trapunto Effects	·
Virtual Markers	



#### Design customization and placement

Customizing designs to enhance your quilt has never been easier: with Q-matic you can adjust designs directly on screen with a touch of a finger using either the Art & Stitch or Q-matic software. For perfect design placement on your quilt, many useful features are readily available. Align designs horizontally or vertically

on the top, bottom or centered. Use the Boundary function to place a design into a block with a given margin—it's your choice whether the design should morph into the block or retain its shape. Mask is the perfect tool to stitch out background fillers around an appliqué shape.

#### Task Bar

Find all features of the Tool Center and additional commands to manage your designs, projects and Q-matic settings.

#### Quilt Design Area

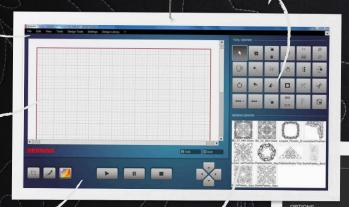
Space to easily customize your design or work on a complete quilt layout.

#### Additional Commands

Hardware settings, Quilt Stitch Out and the additional Designing Software, Art & Stitch, are accessible through the touch of a button.

#### Tool Bar

Find all important features at the touch of your finger. Many features will lead you to a secondary screen.



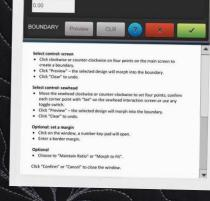
## Q-matic Secondary Screen

Secondary screens will provide many options to easily refine and customize your designs. Preview will give you the opportunity to check your selected options and the Help Button will assist with explanations of the accessed feature.

# Design Center

Preselect designs for direct and easy access.

#### **BERNINA**



We reserve the right to make changes to machine features, equipment and design. Additional information is available at your local BERNINA store.

BERNINA Q-matic Longarm Quilting Automation System

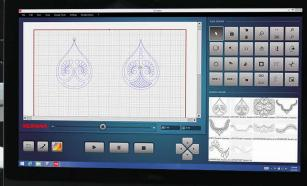
1 large 21.5" full HD touch screen

Over 600 free designs included

# 1 State-of-the-Art Longarm Quilting Automation System

Full featured, fully integrated system

Art & Stitch included



made to create BERNINA

bernina.com/longarm

# State-of-the-Art Longarm Quilting Automation

#### Q-matic: Quilting Made Easy

Teaming up with the innovative BERNINA Q 24 and Q 20 machines on the smooth free-motion guilting frames, Q-matic fulfills your automated guilting needs in just a few simple steps. Whether stitching out simple edge-to-edge designs or intricate custom patterns, Q-matic will enhance your original masterpiece; with its friendly user interface, finishing your quilts will be extremely easy. Q-matic includes over 250 designs from internationally renowned designers and longarm quilters, including: Lisa H. Calle, Keryn Emmerson, Amanda Murphy, Tula Pink, Patricia Ritter, Linzi Upton and Sarah Vedeler. The multiple on-demand help functions will assist you in every step of creating and placing your guilting designs.

#### Easy Access & Control

The 21.5" all-in-one touch PC mounted to the side of the frame guarantees comfortable access to all designing and quilting features. For ease-of-use, additional sewhead interaction screens allow control of design stitch-out and placement directly with the sewhead. Returning to the main screen is not necessary making your quilting highly efficient.

The KickStart function allows guilting in a continuous sewing mode without having to keep the foot control constantly pressed. The currently programmed function of the back kick as well as the front kick, are temporarily overwritten and will become active again as soon as the KickStart function has been deactivated.

## Freehand Quilting Any Time

With the one-touch guick belt release system, you can easily switch from automated to freehand quilting. Due to the side mounted PC and the one-touch quick belt release system, the Q Series machine remains lightweight and maneuverable.

## *EasyGlide*

EasyGlide is the power steering of Q-matic. When activated, the belted machine head moves in all directions with ease and without additional force.

# 8 Things You'll Love

- One-touch quick belt release system
- Simple switch between automated and freehand quilting
- Compact belt drive system (stepper motor with planetary gear)
- 21.5" all-in-one touch PC with Windows 10 Pro & WiFi connectivity
- Sewhead interaction functions
- More than 600 designs included
- Import any non-proprietary design formats through Art & Stitch,
- .dxf and/or .bqm directly to Q-matic
- Art & Stitch quilt design & digtizing software included







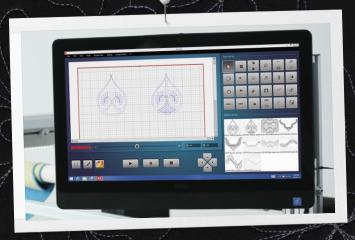
Carriage with belt drive



One-touch quick belt release system

#### Commands at Your Fingertips

The intuitive Q-matic Software helps you plan your quilt in every detail with ease. Basic features like save, copy, delete or import of designs and/or projects can be accessed in one or two clicks. Open a new project or choose from an extensive variety of designs in the design library. Changing parameters like speed, upper thread tension or Stitches Per Inch (SPI) during guilt-out are right at your fingertips. Running out of bobbin thread or thread breakage can be easily solved with the guided recovery feature. Use different view options to have the best overview of your quilting ideas.



PC touch screen



Sewhead interaction screen

## Perfect Design

The Q-matic system is flawlessly designed and meets the highest safety standards as it is UL(r) listed and approved. It can be easily added to a Q Series on frame when you are ready to enter the world of automated quilting

#### Precise Design Placement

Positioning has never been easier with the Grab & Drop function. Virtually attach a design to the sewhead needle and precisely drop it in your quilt block or set virtual markers for easy border

## Art & Stitch and WiFi Included

For design customization and/or digitizing use Art & Stitch, a powerful designing software for longarm guilters. Access Art & Stitch directly on the touch screen to begin designing quilt designs from scratch or customize existing ones. You can also quickly trace an image and edit to your liking. Create unique guilt patterns using options such as: creating an appliqué design or adding a creative fill or trapunto effect. Upon completion, the design can be saved. As a Q-matic owner, you receive dual activations for Art & Stitch allowing you to run it on a second PC or laptop. The WiFi capability of Q-matic makes it easy to transfer designs from the PC or Laptop to the Q-matic PC if both devices are connected to the home network



## Lisa H. Calle, Longarm Quilt Artist

With a degree in Textile Management and Marketing, Lisa soon began to explore the "other" side of textiles ... the artistic side. She fell in love with quilting in 1997 and discovered longarm quilting in 2004. Her award-winning original designs have opened the door to teaching opportunities so that others can learn from her art and skills.

"Using Q-matic with my Q 24 helps me reach quilt-design perfection quickly giving me more time in the day to start a new project.

