

# **Gravity Gran Prix**

Welcome to Soap Box Derby Racing. We think you'll find that this is a fun, cheap and safe way to build and race your own car.

This is your packet of materials for the Gravity Gran Prix. In addition to this cover sheet and checklist, it contains the following materials:

Registration form,

Rules,

Inspection Form (which you will take to the preliminary inspection as well as to the race),

Race procedures card with map, which you should take to the race for reference

Driver's Checklist			
Registration and Entry Fee  Registration	Due Monday, Aug 6 form in packet, \$15/car	-	City Offices, 423-2770
Preliminary Inspection  Rules and inspection form in p		-	Knoll Park Parking Lot preliminary inspection
Pick up Leaderboard Card  Decorate this card with your na	• •		ntify you during the race
Inspection & Weigh In, get badge  Take procedures card (inc.)		_	
<b>Driver's Meeting</b> At the r	camp, must attend to be c	5:45 pm able to race	
Race—Line up cars at top of track, for	ollow instructions of pit	steward	
Awards (Pick up Leaderboard Card)		After the	race
Parade Information	Saturday, August 11 on given at the race or by		
Display of Cars in the Park	Saturday, after parade,	in the park	by Car Show



For Office Use Only

Date\_

**Amount Received** 


## **Registration Form**

## **Gravity Gran Prix**

	Gravity	Gianiri			
Owner Name	e			_ Date	
Phone		_ e-mail			
*Num	bers will be granted on	a first-come fii	rst-served basis	Preferred Car Number*	
	ow the name of each pa car. Each car can have				
PARTICIPAI	NTS MUST BE REGIS	TERED BY M	ONDAY, AUGUS	ST 6, 2012.	
By signing th	e form below you agree	to the terms an	nd conditions in th	is waiver:	
action or which ma that may lead the recogeration and the recogeration and the recogeration are the recogeration and the recogeration and the recogeration are the recogeration are the recogeration are the recogeration and the recogeration are the recognition are the recogni	representatives from and a costs and expenses of any by hereafter accrue to the Febe sustained by Participan volves in inherent risks the nition and appreciation of at certifies that she/he is placed in the restrict Participan and preclude or restrict Participan and participants and preclude or restrict Participants and participan	nature for which Participant, arising t in conjunction at may include of the dangers, has hysically fit and Participant is n	h Participant may hang out of or related to with Participant's indeath or injury. Particands and risks involving good health and lot aware of any heal	o any loss, damage, avolvement in this accipant has signed the level with the Activitions not been advised the related reasons of	or injury, etivity.  is Release in y.  otherwise
<u>Class</u>	<u>Driver Name</u>	<u> Age**</u>	Signature of Res	sponsible Party	<u>Fee</u>
Colt _					10.00
Mustang _					10.00
Stallion _					10.00
		** If under 18		Car	15.00
				Total	
	Turn in completed for	ms with the en	try fee to the Saler	m City Offices.	

**Signature** 





2012

# **Gravity Gran Prix**

### **Eligibility and Registration**

The 2012 Salem City Gravity Gran Prix will be held Wednesday, August 8, 2012, at 6:00 pm. The race is run just west of Knoll Park on 300 South. Inspection and weigh-in begin at 5:00. Flag ceremony will take place at 5:50 and the first racers will leave the ramp at 6:00 sharp.

PARTICIPANTS MUST BE REGISTERED BY MONDAY, AUGUST 6, 2012. Registration is through Salem City offices. Registration fee is \$10 per car and \$5 for each driver. Every car must have a unique number given upon registering. You may use any number you choose as long as it isn't being used by a car that is already registered.

Competitors are divided into three weight classes. Age of the participant is at the discretion of the parent, but suggested guidelines are:

Colt class: 9-13 years; Mustang class: 13-17 years; Stallion class: 18 years and older.

A single car may compete in multiple classes (in the case of multiple children in one family, for example) provided it meets the weight requirements for each class in which it is competing. (All ballast must be bolted or otherwise securely fastened.)

The race is open to everyone, regardless of age or gender. Non-residents of Salem City are welcome to participate. Sponsors are allowed and company names, logos, etc. may be displayed on the cars.

#### **General Information**

Racers are to be completely gravity powered. No starting or propulsion devices of any kind are allowed. Driver must be in a seated position. No head-first configurations are allowed. Reclining to any degree is an acceptable configuration as long as driver visibility is not impaired.

Some hints and guidelines for building soap box derby cars are available on the internet. Tips and links are available at Leany.com. Be aware, however, that this event is in no way affiliated with The All-American Soap Box Derby and rules and specifications for those events do not necessarily apply.

We will be holding clinics to help you build your car. Register early so we will know that you are racing and can contact you with updates, times, and locations.

A preliminary inspection will be held July 26<sup>th</sup> at 7:00 pm at the Knoll Park parking lot. Plan to attend this inspection to avoid any surprises or disqualifications on race day. If you cannot attend, contact Frank Leany to make arrangements to have your car inspected well before race day.

Any questions, comments, or requests for clarification should be directed to Frank Leany at 423-8588 or by e-mail at <a href="mailto:fleany@gmail.com">fleany@gmail.com</a>.

#### **Vehicle Specifications**

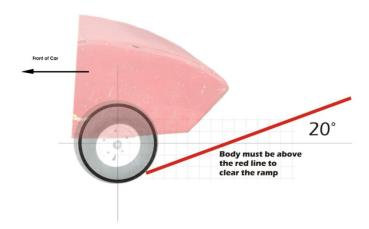
	Minimum	Maximum
Track width (outside of tires)*	24 inches	36 inches
Vehicle height	3" ground clearance	60 inches
Seating surface height	(3" ground clearance)	16" above road surface
Total vehicle length	72 inches	96 inches
Wheelbase	48 inches	72 inches
Vehicle Weight		
Colt (8-12 yrs)**	- none -	275 lbs. with driver
Mustang (13-17 yrs)	- none -	340 lbs. with driver
Stallion (18+ yrs)	- none -	400 lbs. with driver

<sup>\*</sup>Width of body cannot project beyond maximum width

All weight must be bolted or otherwise securely attached. No loose ballast is permitted.

Cars may be made of any material. Any metal frame elements that extend beyond the wheels must be properly blunted with a cross bar to prevent piercing in the event of a crash. Sheet metal on the body is okay. Axles and components may be steel.

Road clearance must be no less than 3". To clear the ramp the ends of the car must be above a line  $20^{\circ}$  degrees with horizontal from the wheel centerline. The furthest forward point of the car must be no higher than 12" so the starting gate will contact. Car must have 4 wheels and all four wheels must be in contact with the track at all times.



Cars will be towed up the ramp after each race, so a tow hook (eye bolt) should be provided for the tow strap. The hook must meet the clearance requirements outlined above.

To share ideas and techniques for build a derby car, we will hold clinics and tech nights. We will build some rolling chasses to help new racers get started. Visit Derby.Leany.com for updated details.

<sup>\*\*</sup>Colt class racers will be started below the ramp to reduce their top speed

<u>This is a spec wheel event</u>. All racers must run the specified wheels. Wheels are Harbor Freight pneumatic tires 13" x 4" with integral bearing wheels. The Harbor Freight part numbers changes from time to time, but it is the wheel pictured below:



Wheels fit on a 5/8" axle. A 5/8" bolt 4-1/2" long is just the right size to go through the hub. Wheels must have some sort of locking arrangement on the nut such as a locknut or an additional nut.

Wheels may be trued, balanced, etc, but no material may be removed from the wheels other than that necessary to balance. Wheels may be lubricated, but no modifications to the bearings are allowed.

#### **Brakes**

All vehicles must be equipped with brakes that contact the rear tires. Brakes must be able to completely stop the tire. The driver must be able to steer while braking. Braking tests will be conducted at the inspection on July 26 to ensure that they are adequate. Cars without adequate brakes will not be allowed to race. Hand brakes are discouraged. Consideration will be made for those with physical limitations.

### **Steering**

Steering must be positively controlled. Driver must be able to steer with one hand. Pivot axle steering must have limiters that prevent the car from turning a radius tighter than 15 feet. Careful consideration should be given to the steering ratio (angle of steering wheel turn to angle of front wheel pivot) to ensure that the steering is not too sensitive.


Attachment points for the steering must be positively secured along the axis of force of the cable. Screw in eyebolts will only be permitted into solid wood—not laminate or pressed wood.


No rope pull steering is allowed. Foot steering is not allowed. Cable wind steering (a cable is wrapped around a cylinder that pulls on the axle as the shaft is turned) is recommended as an easy way to positively steer. <u>Tiller steering is discouraged</u>, especially if the car is equipped with a hand brake.

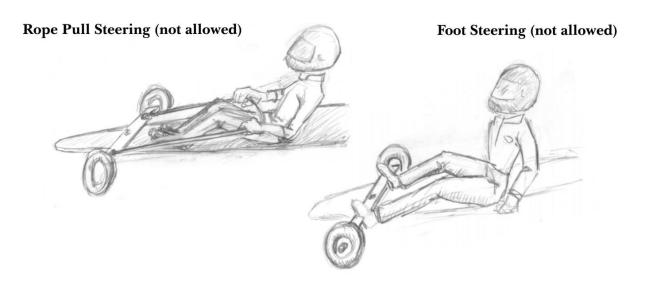
See attached detail for information on steering.

## Soap Box Derby Steering Systems

## **Cable Wind Steering (recommended)**







All drivers must wear an approved helmet (DOT, Snell, etc.). Bicycle helmets are not allowed. Cars will have full floors and should have some body structure to prevent the driver from accidentally contacting the pavement. The vehicle must not have any sharp projections, loose parts or edges that might pose a safety hazard. All ballast must be securely fastened and cannot move, accidentally or with driver intervention, during the race. Anything inside the cockpit that could injure the driver in the event of a crash should be padded. Seat belts are not required.

Care should be taken to ensure that the center of gravity of the vehicle is as low as possible. Maximum height of the seating surface is 16" above the road surface.

In order to maintain the safety of the event the race committee may impose additional requirements as conditions warrant.

### **Spirit of Fair Competition**

The objective of this event is to provide fun for everyone regardless of resources. To that end the rules strive to provide maximum safety and fair competition with the fewest requirements possible.

As issues arise that are not specifically addressed in the rules the racing committee will pass judgment to maintain the spirit of the rules. If you have a question about whether something is appropriate, *ask*. A phone call now could prevent a disqualification at inspection time. As clarifications are made they will be applied universally to all participants.

### **Inspections**

A preliminary inspection will be held at 7:00 pm Thursday, July 26, 2012, in the parking lot by the pond. Bring your inspection sheet (included in this packet) to the inspection.

The purpose of this inspection is to give the participants time to apply any modifications that may be required. Helmets will also be inspected. No one will be allowed to race with a helmet that is not Snell or DOT approved.

Final inspection will be performed at 5:00 on race day. Winning cars in each heat may be inspected after the heat to ensure that they conform to the rules.

#### Leaderboard Card

At the preliminary inspection each racer will be given a blank leaderboard card (unless he already has one). This card will be placed on the scoring tower is to track your position during the race, showing your position relative to other racers.

Take this home and decorate it with your car number and name and the paint scheme of your car so that it's easily identified with you. You can make your own out of poster board 6" tall x 22" wide.

Bring your card to the race where you will give it to the recorder after you have been inspected and weighed. You can pick it up after the race to take home as a souvenir or use next year.

	y Car Inspection		Car Number
1.	Steering, turning radius >15'		
	Brakes, hold on the ramp		
	Body fully enclosed, seat ht. <16"		
	No starting devices		
	No sharp edges, protrusions, etc.		
	Wheels positively secured		
	Approved helmet		
	Other		
0.	Other		
		Age	Weight
		(9-13)	(275 max)
C	olt Driver		
		Age	Weight
M	ustang Driver	(13-17)	(340 max)
101	ustaring briver		
			Weight (400 max)
St	allion Driver		(400 max)
	Inspected by:	Date:	
aivar aı	nd Release of Liability		
agents of action or the Parti in conjurtations in recognition	ersigned does hereby release, waive, and fore or representatives from and against any and all costs and expenses of any nature for which P cipant, arising out of or related to any loss, daraction with Participant's involvement in this action with respect to the control of the dangers, hazards a centifies that she/he is physically fit and in g	liability for any harm, injury, dar articipant may have or which man hage, or injury, that may be sus wity.  h or injury. Participant has signered risks involved with the Activity.	mage, causes of ay hereafter accrue tained by Participar ed this Release in fuy.
	ified medical personnel. Participant is not awa reclude or restrict Participant's ability to take pa	re of any health-related reasons	-
would pr	Driver Name	Signature of Responsibl	e Party
would pr		Signature of Responsibl Signature of Responsibl	

## **Race procedures**

Be at the track by 5:00 with your Inspection Form, Leaderboard card, and this reference page. Park in the Knoll Park parking lot and enter the track with your car at the west entrance (see map)

Move through the stations from west to east (see map)

- Weigh-in (inspector will fill in the weight of your loaded car on your inspection sheet)
- Tech inspection (inspector will fill out your inspection sheet)
- Final check-in (get your ID badge)

  At the registration desk the recorder will take your inspection sheet and leaderboard card and issue your ID badge. This badge verifies that you are registered and inspected and have a leaderboard card to track your progress
- Up the track to congregate at the ramp



At the ramp the Race Steward will give you instructions on where to be and what to do.

Please be where you're supposed to be. Once you're at the track life gets very simple. You are focused on taking your car through the inspection, getting your form filled out, then giving it and your leaderboard card to the recorder. Please don't delay the race by being anyplace other than where you are supposed to be.

Drivers' meeting is at 5:45 pm at the ramp. At the drivers' meeting you will get an endorsement on your name tag that says you are cleared to race. If you do not have your ID tag with the endorsement you cannot race.

Flag ceremony will take place at 5:50 and the first racers will leave the ramp at 6:00 sharp.

Cars will be towed up the hill after each race. Park your car behind the ramp. Follow the instructions of the Race Steward who will ensure that you are lined up for your next race.

Drivers must keep hands and arms inside the body at all times. Any actions that appear to be pushing or propelling the car could result in disqualification from the heat. Any car that leaves its lane during the race may be subject to disqualification. Crowding or other unsportsmanlike driving is not allowed.

Racing will be double elimination in heats of 2 cars each with 3 places being awarded in each class. In addition, a People's Choice Award will be given to the car that the spectators vote as their favorite.

After the race, go immediately to the recorder's booth for the awards ceremony. Pick up your leaderboard card. You can keep that card to race next year or as a souvenir. You also keep your ID badge.

The format of the race may change as conditions and participation warrant.

#### Parade and Car Show

Racers are invited to participate in the parade on Saturday. We will have more information the week before the race. At the end of the parade we set up the cars in the park for display during the festivities. Your car doesn't have to be in the parade to be displayed.