

The Village Quilter • 609-265-0011 • 10 Charles Street, Historic Mount Holly, NJ 08060 • Summer 2014



Row By Row

A New Kind Of Shop Hop

No passports! No fees!

How about this... a shop hop type event with no fees, no passports and all summer to play? Simply visit any of the participating shops and receive a free pattern for a row in a quilt. Combine your rows in any way to create a unique quilt that represents the fun you had traveling throughout the summer. Travel with friends, discover new quilt shops and have fun collecting rows! July1-Sept 5 2014 Check out Delaware/New Jersey Row by Row Experience for more information

2nd Saturday Morning Demo's

July 12 & August 9

Join us every 2nd Saturday morning at 9:30am for demo Saturdays! We'll show you: new quilting products, recipes, free pattern & giveaways


Saturday Sampler 2013-2014

always the 3rd Thursday, Fri & Sat of each month! Mark your calendars ladies.

Meet & Greet your Summer Teachers

Thursday July 3rd 6-7:30pm

Register for your class(es) & receive a 15% coupon good towards your class supplies Light refreshments & drawing for a free class!



Summer Events

July Sidewalk Sale Sat 7/5- Sun 7/6 Large Selection of fabrics at 40% off 1 yard or more. Patterns buy 3 get 1 free • Books 20% off Demos • Refreshments Free pattern with your purchase

Burlington County Farm Fair 2014

Tuesday 7/15 - Sunday 7/20 206 & Jacksonville-Jobstown Road Springfield NJ 08022 *Quilt Challenge Entries are due Monday 7/14. Visit the Home Arts & Crafts Tent Quilts • Knitting/Crocheting • Needlework Woodworking • Ceramics • Culinary Art • Canned Goods

3rd Annual

Hollystock Music & Arts Festival Mt. Holly

Sat August 9th

A town-wide music & arts event feature many local original bands. Performances at 3 outdoor stages & 3 indoor locations. A great family event!

Mill Race Village Loyalty Card Program

Have you heard about the Mill Race Village Loyalty Card Program? Make a purchase at any of the participating shops & restaurants to get your card punched. After 9 punches drop off at any location to be entered into a monthly drawing for a \$30 gift certificate

Shop Online at www.thevillagequilter.com

Classes & Clubs

Quilting Essentials _ _ _ _ _ _

Beginner's Quilt Class Make it Modern! **NEW**

Sue • 5 sessions • SMR Wed evenings 7/23, 7/30, 8/6, 8/13 & 8/20 6:30-8:30pm \$60 + book, fabrics & supplies

If you're a Beginner or just looking for an easy modern quilt design, this guided class is for you! Over five weeks, you'll learn how to cut, piece, assemble and quilt this modern quilt from the book "Becoming a Confident Quilter". Choose your favorite prints and a coordinating solid to go with your own decor!

Beginner's Quilt Class Make it Traditional! Sue • 8 sessions SMR \$75 + pattern, fabrics & supplies Wednesday Evening Session 9/10, 9/24, 10/1, 10/8, 10/22, 10/29,

11/5&11/12 · 6:30-8:30pm

You can make your first quilt in a choice of 2 sizes! If you were looking for an opportunity to learn to quilt, then this class is for you! You will learn all of the basics from fabric selection, rotary cutting, strip piecing, half square triangles, block assembly, borders, marking, basting and simple machine quilting and binding! And when you're done you will have completed a lovely lap-size or crib quilt!



Machine Quilting I, the short arm way

Jeannie Minchak • 1 Session SMR Skill Level: Beginner \$35 + supplies Sat 7/19 • 12-3pm OR Thurs 8/21 • 6-9pm

This basic skills class teaches you how to finish your quilts using your home sewing machine. (Be aware that not all machines were designed to machine quilt, but each machine is worth a try!) You will learn how to start and stop your quilting threads and do basic even-feed (including stitch-in-the-ditch) and free motion quilting. We'll discuss different quilting threads and needles and how to adjust your machine's tension.

Shortcut Binding

Sue • 1 session SMR Skill Level: Beginner \$25 + Shortcut Binding tool & supplies Sun 7/20 • 12-3pm OR Wed 8/13 • 10-1pm

Learn to finish your quilts with this machine stitched binding and flange. The Shortcut Binding tool is used to accurately cut the strips and help you join the ends of the binding together. You'll enjoy this fast finish method with NO hand stitching!

Paper Piecing for Beginners

Kim • 1 session SMR \$35 + fabrics & supplies Fri 7/25 • 1-5pm OR Fri 8/22 • 1-5pm

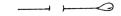
A basic beginner's class for learning the art of paper piecing. The tips & techniques you learn in this class will make paper piecing so easy & accurate!

Youth Classes _ _ _ _ _ _ _ _ _

Youth Sewing Club NEW

Susan • 3 sessions Thursday afternoon 7/10, 7/24, 7/31 • 2-4pm \$75 for 3 sessions includes all supplies

A fun sewing club which will concentrate on small sewing projects each week. Ages 8-12



Youth Quilt Camp

Susan D. • 4 sessions SMR \$115 includes supplies August 18-21st •10-2pm

Youth quilt camp is open to any child ages 9-14. Our 4 day summer kids program for both girls and boys. Learn how to set up a sewing machine and how to sew safely - projects include making a simple quilt & a few surprise projects each day!

If your child has a sewing machine they may bring it along. Please provide your child with a lunch each day.

Beach Trails NEW

Susan • 1 session SMR \$35 + fabrics &supplies Wed 7/30 • 1-5pm OR Sat 8/9 • 1-5pm

The New Jersey Shop Hop has come & gone! Now it's time to get to business & make that quilt! You will learn how fun it is to make these snails trail blocks as you piece together this great beach inspired quilt.

__ __

SMR = Sewing Machine

I Used to Be a Jelly Roll

Karen • 1 session SMR Skill Level: Adv. Beginner \$35 + pattern, fabrics & supplies Sat 8/2 • 11-3pm OR Mon 8/25 • 11-3pm

Organization is the key to making this fun quilt! This class will give you insight into using a jelly roll of 40 different fabrics in a flowing color way to create your own Bargello wall hanging. Use our pre-cut jelly roll as used in our sample or bring your own 2 ½" strips of 40 different fabrics.

Wall Hangings, Table Runners

Come What May Mini NEW

Susan • 1 session SMR Skill Level: Confident Beginner \$30 + pattern, fabrics & supplies Wed 7/2 • 1-4pm OR Thursday 7/31•6-9pm

Jaybird Quilts new Mini Patterns are so much fun! Let's get out our scraps & start with the Come What May Mini. It's finished size is 16'x 20" so it makes a great placement.

Stupendous Stitches

Sue M • 1 session • SMR with zigzag and decorative stitch capabilities required Skill Level: Confident Beginner to Intermediate \$40 + book, fabric and supplies Tues 7/22 • 11-3pm OR Sun 8/3 • 11-3pm

Learn to make textured fabric art for your wall, home décor or accessories. This simple technique by Carol Ann Waugh combines machine couching, decorative stitching, hand embroidery and machine quilting. Use all of those wonderful decorative stitches on your machine to make a one-of-a-kind piece of fabric art! You will create a stitched panel that can be made into a wall quilt or pillow, or be used as a panel for a tote bag.

It's My Day Placemat NEW

Kim • 1 session SMR Skill level: Confident beginner \$35 + pattern, fabrics & supplies Wed 7/23 • 1-4pm OR Sun 8/10 • 12-3pm

Everyone deserves a special place setting on their birthday. Enjoy putting together this colorful placemat. You will learn tips on machine applique as well as scalloping borders.

12 Days of Christmas Projects NEW

Beginning in July & concluding in December join us for 12 great classes featuring a different holiday project. Class Fee: \$25 per class

 Braid Runner – Thursday 7/24•6-9pm
Folded Star Christmas Ball – Saturday 8/16 • 2-5pm

Classes 3-12 TBA in Fall Snippets

Bags, Purses & Other Fun Stuff —

Amy Butler's Spice Market Tote

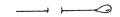
Susan • 1 session • SMR Skill Level: Adv Beginner \$30 + pattern, fabrics & supplies Mon 7/28 • 11-3pm OR Thursday 8/7 • 5-9pm

Quite simply this bag is one of the sturdiest, prettiest & user friendly market totes by Amy Butler! It can be made in 2 sizes and is easy to make with great inside pockets & comfy wide straps that run under the bag for ultimate support! Use it for the gym, yoga, quilting, school, baby – for anything & everything

Sidekick Sling Bag NEW

Kelly • 1 session • SMR \$35 + pattern, fabrics, grommets & supplies Sat 7/26 • 10-2pm OR Thurs 8/28 • 5-9pm

This bag is a great everyday bag featuring an asymmetrical cross body style with grommets, pockets, and a magnetic closure.



Stay In Touch With Us!

Do we have your email address?

Do we have your birthday month on file at the shop?

Follow us on Facebook: www.facebook.com/TheVillageQuilterNJ

Follow us on Instagram: http://instagram.com/thevillagequilter#

Follow us on Twitter: https://twitter.com/sdibar



Clubs _

Art Quilt Club

1st Thursday of the month 2-4pm July meeting Thursday 7/3 August meeting Thursday 8/7 \$30 for a 6 month membership

The Art Quilt Club is a monthly club for quilters/ sewers/artists interested in exploring a new style. Club meets the first Thursday of each month from 2-4 pm. Members will sign up for a 6-month membership for \$30.00 and work on projects based on members' interests. No experience required - new members welcome!

Strip Club Revealed

4th Saturday of the month at 9:30am Dates: 7/26 & 8/23

Strip Club offers an innovative quilt designs using 2 1/2" strips. A few weeks before a Strip Club meeting we will showcase a new "in house" jelly roll that will be the featured in the upcoming strip quilt. Pre--pay for the jelly roll prior to the Strip Club meeting you save 25% off the cost of the Jelly Roll. Strip Club Meeting is where the Strip Club Quilt will be reveal! Tips & instruction will be part of the meeting. Any additional fabrics, notions needed for completing the quilt will be available for purchase at a 20% discount during the club meeting time only

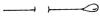
Jo's Little Women Club "JLWC"

3 different sessions.

- 2nd Tuesdays 11am
- · 2nd Thursdays 6-8pm or
- 4th Tuesday 6-8pm.
- There currently 2 openings in the Thursday Evening Class.

Tea & Appliqué

Tues 7/1 & 8/5 • 11-1pm Class Fee \$5 This club meets the first Tuesday of each month from 11-1 to work on appliqué techniques & projects. Appliqué club open to anyone interested in sharing ideas and refining appliqué skills. We love to share with beginners. Join the fun and the fellowship! Tea & snacks



UFO Night

1st & 3rd Friday's Class fee \$10 • 1st Friday Evenings 7/11 & 8/1 • 3-9pm FULL

• 3rd Friday Evenings: 7/18 & 8/15 • 3-9pm

A nice way to wrap up your week. Spend 6 hours of uninterrupted time finishing up some of those UFO's you've got stored in your quilt studio! Pizza & Soda.

xeT sole2 %2.5 }zul	Jf								
Shop will be closed Friday July 4th so that the staff can time with family & friends. Hope to see you for the sidewalk s	ailing List lete the following form & drop it c	Birthday:			Price: \$	Price: \$	Price: \$		309.265-0011 Ist seven (7) days prior to the Inner with you to class.
	Class Registration Form/Updated Mailing List Please assist us in updating our mailing lists & email lists. Complete the following form & drop it of	орthank you.		Email:	Please Fill In Class Name, Date(s) Attending & Price. 🗖	Dates	Dates	Check #	Make checks payable to: The Village Quilter • 10 Charles Street • Mt. Holly NJ 08060 • 609.265-0011 ¹ If you need to cancel your class registration, please do so at least seven (7) days prior to the first class for refund or credit. Feel free to bring a bag lunch or dinner with you to class.
• USPS—DATED MATERIAL. Please deliver ASAP	Strati updatin	t the sh			Jame, Dá				ole to: 10 Cha cel your c id or cre
1 O Charles Quilter 10 Charles Sreet Mount Holly, UJ 08060	Class Registration	next time you are at the shopthank you. Name:	Address:	Phone:	Please Fill In Class N 			Total Enclosed \$	Make checks payable to: The Village Quliter • 10 C *If you need to cancel you first class for refund or c

19|6 puads